

RADIATION ONCOLOGY

Innovations for Better Plans

D'I

MIM Software

Simplify Complex Treatments

MIM Software[®] provides vendor-neutral solutions to simplify increasingly complex clinical scenarios and standardize your Radiation Oncology workflow.

WHERE MIM[®] FITS INTO YOUR WORKFLOW

Plan Preparation	MIM Maestro [®] Efficient and Accurate Plan Preparation		
	Contour ProtégéAl+™		
	Zero-Click Al Auto-Contouring of Lymph Node Levels and OARs		
Treatment Planning	MIM Symphony LDR™ MR-Guided Brachytherapy Treatment Plann		

MIMcloud[®] Secure Internet-Based Image Storage, Sharing, and Viewing

> MIM Zero Footprint[™] Remote Access to MIM Software Solutions from an Internet Browser

ning

Better Plans Start with MIM Maestro

As treatment complexity increases, your patients' outcomes depend even more on accurate target volumes, confident assessment of prior treatments, and fast simulation-totreatment times.

MIM Maestro helps you achieve precision and confidence for every patient you treat, regardless of complexity.

What Clinics Achieve with MIM Maestro

0

Better Target Volumes

Physicians draw more accurate target volumes in less time with accurate registrations, user-friendly displays, and efficient contouring tools.



Faster Simulationto-Treatment Times

Treatment planning teams automate and standardize repetitive manual work to focus on problems that require their input. The result: patients get treated more quickly.

~

More Confident Treatment Evaluation

Clinicians evaluate all prior treatment information in one place. Automation with MIM Workflows[™] makes it easy to sum plans and account for anatomical and radiobiological changes.



CONTOUR PROTÉGÉAI+

Zero-Click AI Auto-Contouring with Contour ProtégéAl+

Lymph node level and OAR auto-contours ready for review in the TPS or MIM Maestro. No clicks needed to launch.



Ready to Use

Trained and ready to go—no need to collect a myriad of user-contoured datasets to begin. Quick to deploy and scale, no matter how large your patient volume.



Fast and Accurate

Auto-contouring begins immediately when MIM receives the simulation image. This significantly reduces contour editing time and expedites the target volume segmentation process.



Vendor-Neutral and Validated

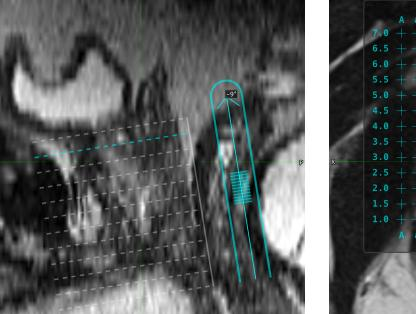
Seamlessly integrates with Eclipse[™], RayStation[®], Monaco[®], and Pinnacle. Validated and used daily at leading institutions around the globe.

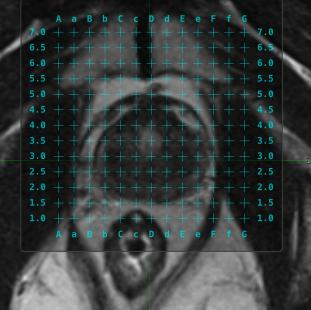
"On average, our process without auto-segmentation was close to an hour. With Contour ProtégéAl+, this time has been reduced to 6 to 12 minutes on average."

Dominique Waguespack, BS, CMD, RT(T) OCHSNER HEALTH

MIM SYMPHONY LDR

MR-Guided Brachytherapy Planning with MIM Symphony LDR





\oplus

MIM ReSlicer® Provides seamless MR-toultrasound registration.

Predictive Fusion® Guides you to eliminate misalignments and deformation errors during ultrasound acquisition.

Full Platform Full treatment planning platform for MR- or US-based planning with the same tools as MIM Maestro.

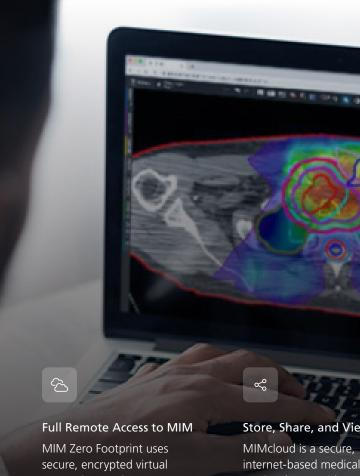
Prostate HDR Solutions

Experience improved lesion visualization and plan quality with MR. Using MR provides the ability to boost dose to the MR-visible lesion and enables more conformal dosimetry, resulting in improved cancer control with fewer complications.

REMOTE SOLUTIONS

Don't Compromise on Your **Remote Contouring Connection**

A fast, reliable, and effective contouring experience has always been a challenge for clinicians who need or want to work remotely. Hospital solutions, such as VPN and local hosting, introduce additional complications ranging from a lack of security to less-than-stellar performance. Now that working remotely is likely here to stay, what does your process look like?



computing to give you access to MIM products from anywhere through a web browser.

your data.

Store, Share, and View

internet-based medical image service that provides an easily accessible resource for storing, sharing, and viewing

Emergency Data Recovery

Leverage the advantage of secure, remote data storage for quick recovery and ransomware protection.



Global Offices

MIM SOFTWARE INC.

World Headquarters

25800 Science Park Drive, Suite 180 Cleveland, OH 44122

Phone: 866-421-2536 (US/Canada toll-free)

Phone: 216-455-0600 Fax: 216-455-0601 Email: info@mimsoftware.com

MIM SOFTWARE

Beijing Co., Ltd.

Suite 809, Shouxiang Science Building No.51 Xueyuan Rd., Haidian District Beijing 100191

北京明维视景医疗软件开发有限公司 地址:北京市海淀区学院路51号首享科技 大厦809室 邮编100191

Phone: 86-10-82626960 Email: info@mimsoftware.com

MIM SOFTWARE

Brussels BVBA

Drukpersstraat 4 1000 Brussel Belgium

MIM Software, a GE HealthCare company, is also represented globally by a network of well-established distributors and agents. Please contact your local MIM Software representative to obtain more information for your region.

© MIM Software Inc.	EC REP	۲	CH REP	CE
2024 All Rights Reserved TD-971	Emergo Europe Westervoortsedijk 60 6827 AT Arnhem		MedEnvoy Switzerland Gotthardstrasse 28	1639
31 Oct 2024	The Netherlands		6302 Zug Switzerland	